Kingbright®

9.9mm (0.39INCH) SINGLE DIGIT NUMERIC DISPLAYS

SA39-11 SC39-11

SA39-12 SC39-12

Features

- •0.39 INCH DIGIT HEIGHT.
- •LOW CURRENT OPERATION.
- •EXCELLENT CHARACTER APPEARANCE.
- •EASY MOUNTING ON P.C. BOARDS OR SOCKETS.
- •I.C. COMPATIBLE.
- •CATEGORIZED FOR LUMINOUS INTENSITY,
- •YELLOW AND GREEN CATEGORIZED FOR COLOR.
- •MECHANICALLY RUGGED.
- •STANDARD : GRAY FACE, WHITE SEGMENT.

Description

The Bright Red source color devices are made with Gallium Phosphide Red Light Emitting Diode.

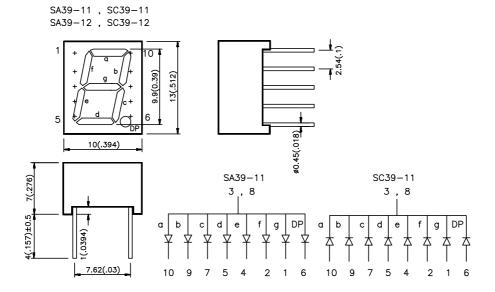
The Green source color devices are made with Gallium Phosphide Green Light Emitting Diode.

The High Efficiency Red source color devices are made with Gallium Arsenide Phosphide on Gallium Phosphide Orange Light Emitting Diode.

The Yellow source color devices are made with Gallium Arsenide Phosphide on Gallium Phosphide Yellow Light Emitting Diode.

The Super Bright Red source color devices are made with Gallium Aluminum Arsenide Red Light Emitting Diode.

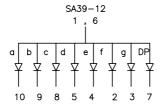
Package Dimensions & Internal Circuit Diagram

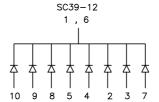


Notes:

- 1. All dimensions are in millimeters (inches), Tolerance is ±0.25(0.01")unless otherwise noted.
- 2. Specifications are subjected to change whitout notice

Internal Circuit Diagram





Selection Guide

Part No.	Dice	Iv (ucd) @ 10 mA		Description	
		Min.	Max.	Description	
SA39-11HWA SA39-12HWA	DDIGUE DED (O. D)	560	2200	Common Anode	
SC39-11HWA SC39-12HWA	BRIGHT RED (GaP)			Common Cathode	
SA39-11EWA SA39-12EWA	LIIOU EFFICIENCY DED (O-A-B/O-B)	2200	9000	Common Anode	
SC39-11EWA SC39-12EWA	HIGH EFFICIENCY RED (GaAsP/GaP)			Common Cathode	
SA39-11GWA SA39-12GWA		1400	5600	Common Anode	
SC39-11GWA SC39-12GWA	GREEN (GaP)			Common Cathode	
SA39-11YWA SA39-12YWA	VELLOW (CoAcR/CoR)	1400	5600	Common Anode	
SC39-11YWA SC39-12YWA	YELLOW (GaAsP/GaP)			Common Cathode	
SA39-11SRWA SA39-12SRWA	CLIDED DDICLIT DED (CAAIAA)	9000	31000	Common Anode	
SC39-11SRWA SC39-12SRWA	SUPER BRIGHT RED (GaAIAs)			Common Cathode	

Electrical / Optical Characteristics at T $_{\text{A}}$ =25 $^{\circ}$ C

Symbol	Parameter	Device	Тур.	Max.	Units	Test Conditions	
λpeak	Peak Wavelength	Bright Red High Efficiency Red Green Yellow Super Bright Red	700 625 565 590 660		nm	IF=20mA	
Δλ1/2	Spectral Line Halfwidth	Bright Red High Efficiency Red Green Yellow Super Bright Red	45 45 30 35 20		nm	IF=20mA	
С	Capacitance	Bright Red High Efficiency Red Green Yellow Super Bright Red	40 12 45 10 95		pF	VF=0V;f=1MHz	
V _F	Forward Voltage	Bright Red High Efficiency Red Green Yellow Super Bright Red	2.0 2.0 2.2 2.1 1.85	2.5 2.5 2.5 2.5 2.5	V	IF=20mA	
I _R	Reverse Current	All	10		uA	VR = 5V	

Absolute Maximum Ratings at T_A=25°C

Parameter	Bright Red	High Efficiency Red	Green	Yellow	Super Bright Red	Units
Power dissipation	120	105	105	105	100	mW
DC Forward Current	25	30	25	30	30	mA
Peak Forward Current [1]	150	150	150	150	150	mA
Reverse Voltage	5	5	5	5	5	V
Operating/Storage Temperature	-40° C To +85 ° C					
Lead Soldering Temperature [2]	260° C For 5 Seconds					

Notes: 1.1/10 Duty Cycle, 0.1ms Pulse Width. 2. 4mm below package base.

