MORNSUN®

15W, AC-DC converter



FEATURES

- Ultra-wide 85 305VAC and 100 430VDC input voltage range
- ullet Operating ambient temperature range: -40°C to +85°C
- Up to 86% efficiency
- No-load power consumption < 0.1W
- 5000m altitude application
- OVCIII (meet EN61558-1)
- EMI performance meets CISPR32/EN55032 CLASS B, EN55014

LD15-23BxxR2 series AC-DC converters is one of Mornsun's new generation compact size power converter. It features ultra-wide AC input and at the same time accepts DC input voltage, low power consumption, low ripple & noise, high efficiency, high reliability, reinforced isolation. It offers good EMC performance compliant to IEC/EN61000-4 and CISPR32/EN55032 and meets IEC/EN/UL62368/EN60335/EN61558/IEC/EN60601-1/ANSI/AAMI ES60601-1 standards. The converters are widely used in industrial, power, medical treatment, home appliances, instrumentation, communication and civil applications. For extremely harsh EMC environment, we recommend using the application circuit show in Design Reference of this datasheet.

Selection (Guide				
Certification	Part No.*	Output Power	Nominal Output Voltage and Current	Efficiency at 230VAC (%) Typ.	Capacitive Load (uF) Max.
	LD15-23B03R2	13.2W	3.3V/4000mA	82	6600
	LD15-23B05R2		5V/3000mA	85	5000
LIL /FNL/IFC	LD15-23B09R2		9V/1670mA	84	3000
UL/EN/IEC	LD15-23B12R2	15W	12V/1250mA	85	2000
	LD15-23B15R2		15V/1000mA	85	1500
	LD15-23B24R2		24V/625mA	86	680

Input Specifications	3				
Item	Operating Conditions	Min.	Тур.	Max.	Unit
L	AC input	85		305	VAC
Input Voltage Range	DC input	100		430	VDC
Input Frequency		47		63	Hz
Input Current	115VAC			0.45	A
	230VAC			0.30	
Land Orange	115VAC		30	-	
Inrush Current	230VAC		60	-	
Leakage Current	277VAC/50Hz		0.1mA RMS Max.		
Built In Fuse			2A/300V, slow-blow		
Hot Plug			Unavailable		

Output Specifications					
Item	Operating Conditions	Min.	Тур.	Max.	Unit
Output Voltage Accuracy			±2		
Line Regulation	Full load		±0.5		%
Load Regulation	0%-100% load		±1		
Ripple & Noise*	20MHz bandwidth (peak-to-peak value)		70	120	mV

MORNSUN®

MORNSUN Guangzhou Science & Technology Co., Ltd.

000) (4.0	3.3/5/9/12/15V			0.10	147
230VAC	24V		-	0.12	W
	·		±0.02	-	%/°C
		Hico	cup, continu	ous, self-reco	overy
			≥110%lo, self-recovery		
3.3/5V		≤7.5VDC	≤7.5VDC (Output voltage clamp or hiccu		
9 V	≤15VDC (\leq 15VDC (Output voltage clamp or hiccup)			
12/15V	≤20VDC (≤20VDC (Output voltage clamp or hiccup)			
≥4V ≤30VDC (Output voltage clamp or			hiccup)		
		0		-	%
115VAC			10	-	
230VAC			55	-	ms
	9 V 12/15V 24V 115VAC	230VAC 24V 3.3/5V 9 V 12/15V 24V 115VAC	230VAC 24V Hick 3.3/5V 9 V 12/15V 24V \$ 20VDC (24V \$ 30VDC (0 115VAC	230VAC 24V ±0.02 Hiccup, continue ≥110%lo, s 3.3/5V 9 V ≤15VDC (Output volte) 12/15V ≤20VDC (Output volte) 24V ≤30VDC (Output volte) 0 115VAC 10	230VAC 24V 0.12 - ±0.02 Hiccup, continuous, self-recovery 3.3/5V 9 V ≤7.5VDC (Output voltage clamp of 12/15V ≤20VDC (Output voltage clamp of 24V ≤30VDC (Output voltage clamp of 0 115VAC 115VAC

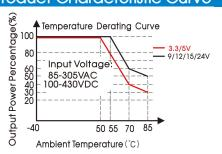
General S	Specifications	;						
Item		Operating Conditions	S	Min.	Тур.	Max.	Unit	
Isolation	Input-output	Electric Strength Test	Electric Strength Test for 1min., leakage current <5mA		_		VAC	
Insulation Resistance	Input-output	At 500VDC		100	_		ΜΩ	
Operating Ten	nperature			-40	-	+85	°C	
Storage Temp	erature			-40		+85		
Storage Humid	dity					95	%RH	
Coldonin a Tono		Wave-soldering		260 ± 5°C; time: 5 - 10s				
Soldering Tem	perature	Manual-welding			360 ± 10°C; time: 3 - 5s			
Switching Fred	quency				65		kHz	
		+50°C to +70°C	3.3/5V	3.00	-			
		+55℃ to +70℃	9/12/15/24V	2.67	_		%/ ℃	
		+70℃ to +85℃		0.66	_			
Power Deratin	g	85VAC - 100VAC		1.33	_		9/ // //	
		277VAC - 305VAC		0.71			%/VAC	
		2000 - 5000m		6.7	-	%/Km		
Safety Standa	ifety Standard		Approval &	8-1, EN61558 EN62368-1 (er to IEC/EN6	(Report);			
Safety Class				CLASSII				
MTBF					217F@25°C >	3,200,000 h		
Designed Life		230VAC	Ta: 25° 100% load	>130x10 ³ h				
pesigned file		200 VAC	Ta: 55°C 100% load	>27x10 ³ h				

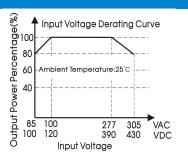
Mechan	ical Specifications	
Case Materio	al le	Black plastic, flame-retardant and heat-resistant (UL94V-0)
	DIP package	47.60 x 26.80 x 23.50 mm
Dimension	A2S chassis mounting	76.00 x 31.50 x 32.30 mm
	A4S Din-Rail mounting	76.00 x 31.50 x 36.90 mm
	DIP	48g (Typ.)
Weight	A2S chassis mounting	68g (Typ.)
	A4S Din-Rail mounting	88g (Typ.)
Cooling meth	nod	Free air convection

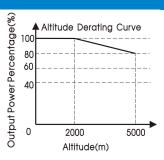
Electron	nagnetic Compatibility	(EIVIC)		
		CISPR32/EN55032	CLASS B	
CE	CISPR11/EN55011	CLASS B		
Emissions		EN55014-1		
LITHISSICHS	CISPR32/EN55032	CLASS B		
	RE	CISPR11/EN55011	CLASS B	
	EN55014-1			
	500	IEC/EN 61000-4-2	Contact ±8KV	perf. Criteria B
ESD	IEC/EN55014-2		perf. Criteria B	
		IEC/EN61000-4-3	10V/m	perf. Criteria A
RS	RS	IEC/EN55014-2		perf. Criteria A
		IEC/EN61000-4-4	±2KV	perf. Criteria B
	FFF	IEC/EN61000-4-4	±4KV (See Fig.1 for typical application circuit)	perf. Criteria B
	EFT	IEC/EN61000-4-4	±4KV (See Fig. 2 for recommended circuit)	perf. Criteria A
		IEC/EN55014-2		perf. Criteria B
mmunity		IEC/EN61000-4-5	line to line ±1KV	perf. Criteria B
· · · · · · · · · · · · · · · · · · ·		IEC/EN61000-4-5	line to line ±2KV	perf. Criteria B
	Surge		(See Fig.1 for typical application circuit)	pen. Ciliena b
	Suige	IEC/EN61000-4-5	line to line ±2KV/line to ground ±4KV	perf. Criteria A
			(See Fig. 2 for recommended circuit)	poni oniona i
		IEC/EN55014-2		perf. Criteria B
	CS	IEC/EN61000-4-6	10Vr.m.s	perf. Criteria A
	<u></u>	IEC/EN55014-2		perf. Criteria A
	Voltage dip, short interruption	IEC/EN61000-4-11	0%, 70%	perf. Criteria B
	and voltage variation	IEC/EN55014-2		perf. Criteria B

Note: When the output terminal of the product needs to be connected to PE through a Y capacitor, or close to the metal frame, please refer to the Fig.2 for recommended circuit.

Product Characteristic Curve

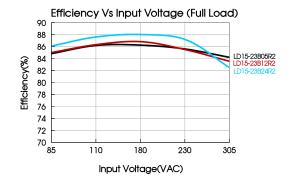


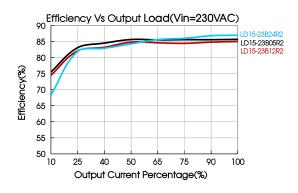




Note: ① With an AC input between 85-100V/277-305VAC and a DC input between 100-120V/390-430VDC, the output power must be derated as per temperature derating curves;

2 This product is suitable for applications using natural air cooling; for applications in closed environment please consult Mornsun FAE.





Design Reference

1. Typical application

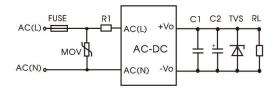


Fig. 1: Typical circuit diagram

Part No.	FUSE	MOV	R1	C1	C2	TVS
LD15-23B03R2					220uF/16V	SMBJ7.0A
LD15-23B05R2			6.8 Ω /3W		220uF/16V	SMBJ7.0A
LD15-23B09R2	3.15A/300V,	S14K350	(wire-wound	1/50\/	100uF/25V	SMBJ12A
LD15-23B12R2	slow-blow, required		resistor,	1uF/50V	100uF/25V	SMBJ20A
LD15-23B15R2			required)		100uF/25V	SMBJ20A
LD15-23B24R2					100uF/35V	SMBJ30A

Output Filter Components:

We recommend using an electrolytic capacitor with high frequency, and low ESR rating for C2 (refer to manufacture's datasheet). Choose a Capacitor voltage rating with at least 20% margin, in other words not exceeding 80%. C1 is a ceramic capacitor used for filtering high-frequency noise and TVS is a recommended suppressor diode to protect the application in case of a converter failure.

2. EMC compliance recommended circuit

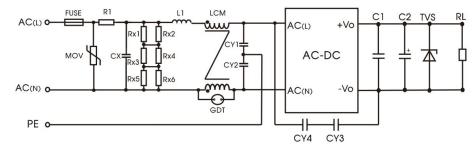


Fig. 2: EMC application circuit with higher requirements

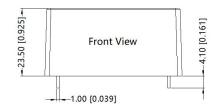
(Recommended when the output terminal of the product needs to be connected to PE or connected to PE through a Y capacitor)

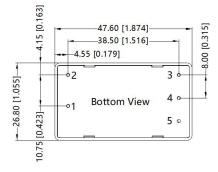
Component	Recommended value		
FUSE	3.15A/300V, slow-blow, required		
MOV	S14K350		
CX	334K/305VAC		
R1	$12 \Omega/5W$ (wire-wound resistor, required)		
L1	1.2mH/0.5A		
CY1/CY2	2.2nF/400VAC		
CY3/CY4	InF/400VAC		
GDT	300V/1KA		
LCM	20 mH, P/N: FL2D-10-203 (MORNSUN) is recommended		
Note: Rx1/Rx2/Rx3/Rx4/Rx5/Rx6 is the bl	Note: Rx1/Rx2/Rx3/Rx4/Rx5/Rx6 is the bleeder resistance of CX, and the recommended resistance value is 1.5M \Omega /150VDC.		

3. For additional information please refer to application notes on www.mornsun-power.com.

Dimensions and Recommended Layout

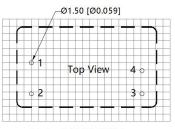






Note: Unit: mm[inch]

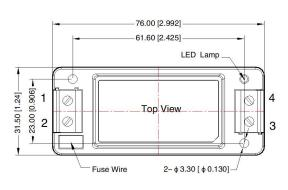
Pin diameter tolerances: ±0.10[±0.004] General tolerances: ±0.50[±0.020]

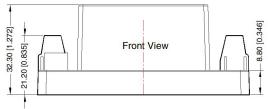


Note: Grid 2.54*2.54mm

Pin-Out		
Pin	Function	
1	AC(L)	
2	AC(N)	
3	-Vo	
4	+Vo	
5	No Pin	

A2S Dimensions





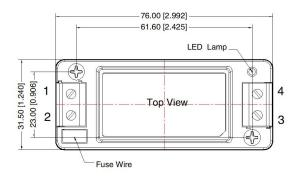


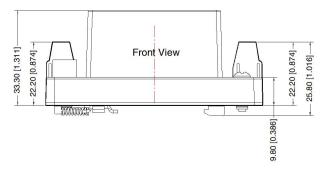
Pin-Out		
Pin	Function	
1	AC(N)	
2	AC(L)	
3	-Vo	
4	+Vo	

Note: Unit: mm[inch] Wire range: 24–12 AWG Tightening torque: Max 0.4 N⋅m General tolerances: ±1.00[±0.039]

MORNSUN®

A4S Dimensions







Pin-Out		
Pin	Function	
1	AC(N)	
2	AC(L)	
3	–Vo	
4	+Vo	

Note:

Unit: mm[inch]

Wire range: 24–12 AWG Tightening torque: Max 0.4 N·m Mounting rail: TS35, rail needs to

connect safety ground

General tolerances: $\pm 1.00[\pm 0.039]$

Note:

- 1. For additional information on Product Packaging please refer to www.mornsun-power.com. Packaging bag number: 58220011 (DIP package); 58220022 (A2S/A4S package);
- 2. If the product is not operated within the required load range, the product performance cannot be guaranteed to comply with all parameters in the datasheet;
- 3. Unless otherwise specified, parameters in this datasheet were measured under the conditions of Ta=25°C, humidity<75% with nominal input voltage and rated output load;
- 4. All index testing methods in this datasheet are based on our company corporate standards;
- 5. We can provide product customization service, please contact our technicians directly for specific information;
- 6. Products are related to laws and regulations: see "Features" and "EMC";
- 7. Our products shall be classified according to ISO14001 and related environmental laws and regulations, and shall be handled by qualified units.

Mornsun Guangzhou Science & Technology Co., Ltd.

Address: No. 5, Kehui St. 1, Kehui Development Center, Science Ave., Guangzhou Science City, Huangpu District, Guangzhou, P. R. China Tel: 86-20-38601850 Fax: 86-20-38601272 E-mail: info@mornsun.cn www.mornsun-power.com

MORNSUN®

MORNSUN Guangzhou Science & Technology Co., Ltd.